


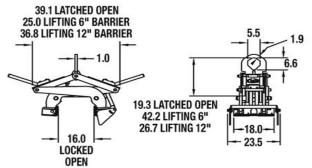
CONSTRUCTION TOOLS

Barrier Lifting Grab (BLG-1)



SPECIFICATIONS

Rated Cap. (Lbs.)	Part No.	Wt. (Lbs.)
With Polyurethane Lifting Pads		
8,500	BLG-4	602
14,500	BLG-7	652
With Steel "Dog Point" Lifting Pads		
8,500	BLG-4-DP	602
14,500	BLG-7-DP	652

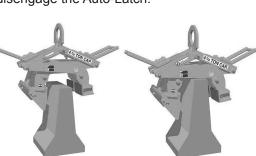


PRODUCT FEATURES AND BENEFITS:

- New, compact & rugged design holds up to the work environment where barriers are used.
- Handles concrete barriers from 6" 12" nominal width at the top of barrier.
- Stainless steel Auto-Latch.
- Auto-Latch mounting insures proper alignment.
- Locating assembly orientates tong on barrier without operator intervention and will pivot when grab is set on the ground.
- Gripping pads pivot to conform with the load.
- Replaceable polyurethane pads protect barrier.
- Alloy steel dog-point pads bite into painted barrier surfaces (typical in coastal areas).
- Centering guide cut out on grab shoe helps to properly center tong over barrier for a level lift.
- Extended handles on each side keep operator away from load and can be adjusted as needed.
- Lifting eye allows for easy hook attachment, self-centers rigging, and will accommodate a fork.

OperationLift and position barrier in

Place tong on barrier, lower crane completely to disengage the Auto-Latch.



desired location.





Lower crane, line must go slack to engage Auto-Latch, lift tong off barrier and repeat!